# EZM0118QFN4 ZBD Schottky Detector

0.1-18.0 GHz Power Monitor, Network Matched







Product Features					
No bias required					
Neg. (-) Polarity					
Broadband Flat Frequency Response					
Excellent VSWR					
Low Cost QFN 4mm leadless RoHS package					
Max. Ratings					

Max. Ratings	
Storage Temperature:	-65° to +125°C
Operating Temperature:	-45° to +95°C
Maximum input power:	+27dBm peak, +20dBm CW
Specifications	@ +25° & -20 dBm Input Power

## **Electrical Specifications**

Parameters	Freq. (GHz)	Min.	Typical	Max.	Units
Voltage Sensitivity	0.1 to 18.0	400	500	600	mV/mW open circuit
Voltage Sensitivity Stability over Temperature	0.1 to 18.0	2.5	3	3.5	dB
VSWR	0.1 to 16.0		1.5:1	1.8:1	
Flatness	0.1 to 16.0		+/-0.50	+/-0.80	dB
Polarity			Neg. (-)		eV
Video Capacitance		10	20	30	pF (Note 3)
Dynamic Range	0.1 to 18.0	-30		20	dBm
Tss			-		

NOTES:

1. Negative output polarity is standard, Add "P" to the end of the model number for positive polarity, EX: EZM0118PQFN4.

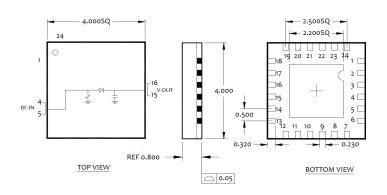
2. Typical values are measured at +25°C and are not guaranteed.

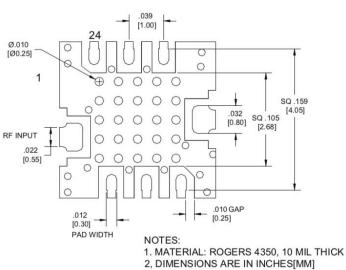
3. External bypass capacitor is required for operation below 2 GHz.

4. Pins 4&5 - RF Input, Pins 15&16 - Video Output

#### PACKAGE PINOUT

#### RECOMMENDED PCB LAYOUT





- www.eclipseMDI.com
- 1.408.526.1100

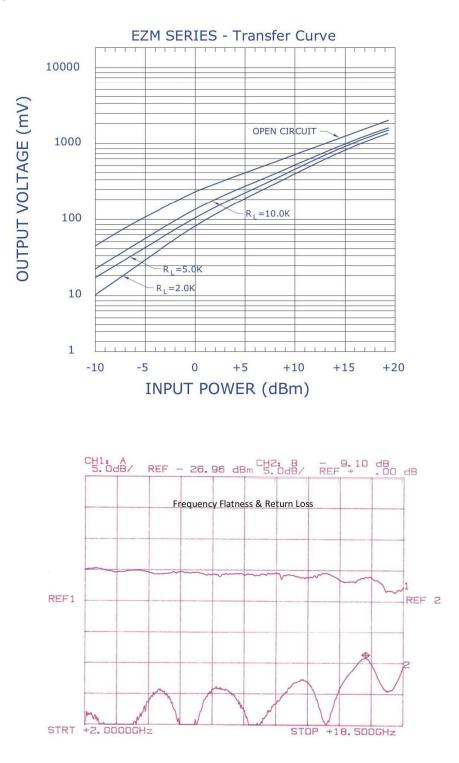
### EclipseMDI sales@eclipsemdi.com

## EZM0118QFN4 ZBD Schottky Detector



0.1-18.0 GHz Power Monitor, Network Matched

### Data Plots



Quality products that serve the industry.Today and tomorrow. Copyright© EclipseMDI www.eclipseMDI.com1.408.526.1100

EclipseMDI sales@eclipsemdi.com